sakumetall

FIRE-RESISTANT INTERNAL SECURITY STEEL DOOR

FQ EI260, RESISTANCE CLASS 3, OUTWARD OPENING

ver01

Recommended use

Internal security door used between fire stop sections in industrial buildings, dwellings and office buildings, where fire resistance class of the door must be EI₂60 and security class 3.

Dimensions Maximum dimensions of the door frame are 1170 x 2280 mm and minimum dimensions are 855 x 1660 mm.

Certificate of conformity

Fire-resistance has been tested in testing laborotory of TÜV Eesti OÜ in Tallinn according to standard EN 1634-1:2008 and certified by Inspecta

Estonia OÜ in accordance with the standard EN 13501-2:2007+A1:2009 with a certificate ET-0212-18 and fire-resistance class EI_260 .

Burglar resistance has been tested in testing laborotory of Kaunas University of Technology in accordance with the standard EN 1627:2011. Burglar resistance class 3 is from the opening side.

Properties

Resistance to repeated opening and closing, EN 1191, class	C5; 200000 cycles
Smoketightness, EN 1634-3, class	Sa
Smoketightness, EN 1634-3, class	S ₂₀₀
Sound insulation Rw, EN ISO 10140-2, EN ISO 717-1	36 dB

Construction

Door leaf is 64 mm thick. Rebates are at the sides and at the top. External side is made of 1,5 mm and internal side of 1,0 mm hot-dip galvanized steel connected with rivets. Insulation sheets material is fire-resistant mineral wool. Rigidity of the door leaf is achieved with security elements and via gluing together the metal and the insulation material. There are 2 hinges with ball bearings. Door leaf is secured with 3 security pins.

Frame is made of hot-dip galvanized steel sheet profiles with a thickness of 1,5 mm, connected at the corners with screws and rivets. Insulation material is fire-resistant mineral wool. Frame can be ordered with cover slat covering lateral installation slots (type YM) or without cover slat for installation deeper than wall surface (type YS). Seal is made of silicone rubber and is fitted into the groove of the frame.

Threshold is made of hot-dip galvanized or painted steel sheet.

Finish

Door is coated with polyester powder coating. Standard tones are RAL7001 (silver gray), RAL7024 (graphite grey), RAL8014 (sepia brown), RAL9006 (white aluminum) and RAL9010 (pure white). Alternatively the door can be painted with epoxy primer and two component polyurethane paint in all the tones of RAL catalogue.

Locks

A combination of Abloy LC200 and Abloy LC211 locks must be installed. Locks of same fire and security class may be used alternatively.

Installation

Frame is fixed from seven points with steel sleeves and screws. Fixing apertures are covered with plastic plugs. Installation gap will be filled with mineral wool or construction foam after fixing. Package includes fixings and plugs. For more details see installation manual.

Accessories

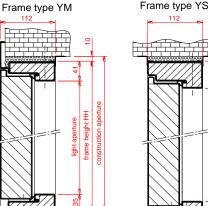
Stainless steel threshold, gradient threshold, border slats, peephole, security chain, foot sheet, lock case, core, core covers, door handle.

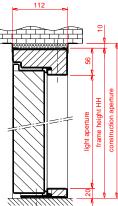
Door closer with non-detachable arm must be installed to the door located in evacuation path. Door closer Abloy DC335BC can be used.

Maintenance

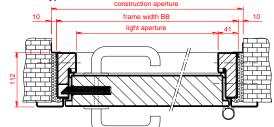
Door must be checked and maintained at least once every six months. Check closing of door and operation of locking elements. Detailed information is available in maintenance manual. It is possible to sign a maintenance contract upon purchasing the door.



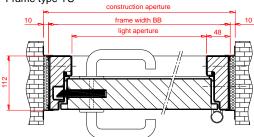












AS Saku Metall Uksetehas

copyright©AS Saku Metall Uksetehas 09.11.2018